

Reviewed Financial Results for _Q

03 June 2022

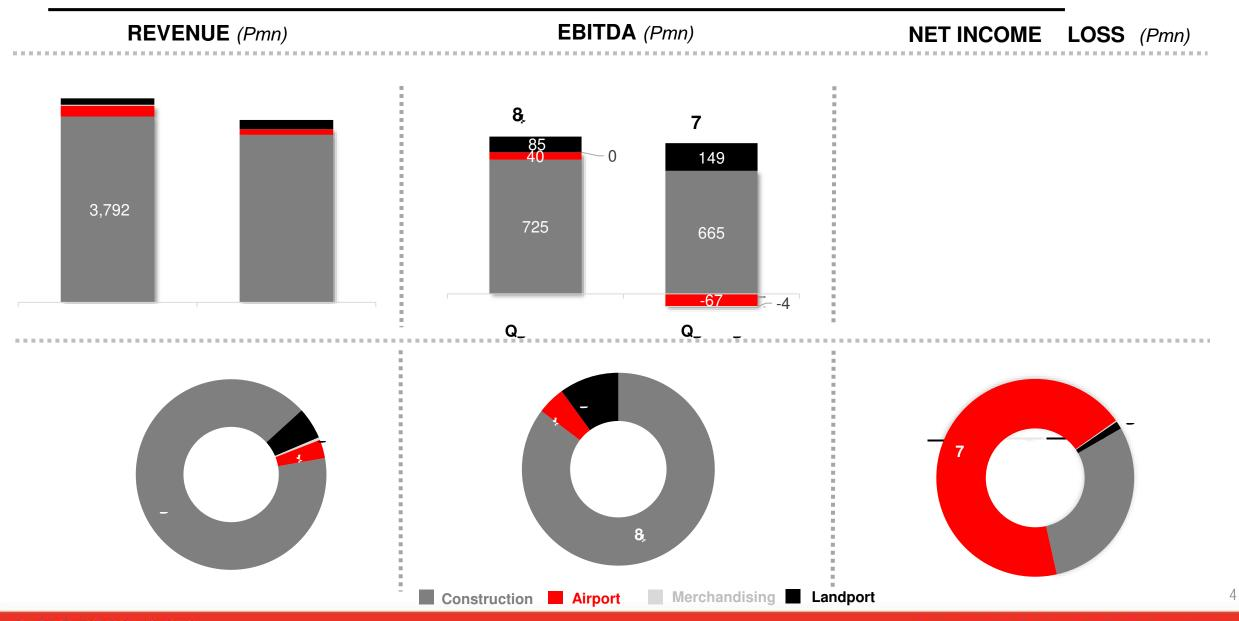
This presentation was prepared solely and exclusively for discussion purposes. This presentation and/or any part thereof may not be reproduced, disclosed or used without the prior written consent of Megawide Construction Corporation (the "Company").

This presentation, as well as discussions arising therefrom, may contain statements relating to future expectations and/or projections of the Company by its management team, with respect to the Company and its

OPERATING RESULTS CONSOLIDATED INCOME STATEMENT

In PhP M	_Q	_Q _	
Revenues	_6.	7	12%
Contract revenues	3,792	3,421	11%
Airport operations revenues	224	114	96%
Trading operations revenues	19	1	1524%
Terminal operations revenue	131	187	-30%
Direct costs	_		10%
Contract cost	3,197	2,923	9%
Cost of airport operations	117	84	39%
Cost of trading operations	12	2	480%
Costs of terminal operations	89	84	6%
Gross profit	7, _	6 _	19%
Other operating expenses	362	375	-3%
Operating Profit	8	, 6	52%
Net Other Income / (Charges)	(547)	(409)	34%
Profit Loss before tax	<u>.</u> 8	ंब	3%
Tax Expense	34	(15)	n/a
Income Loss before Non Controlling Interest	_	_ 8	39%
Net Income / (Loss) Attributable to Parent	(61)	3	n/a
Non-Controlling Interest	(131)	(141)	7%

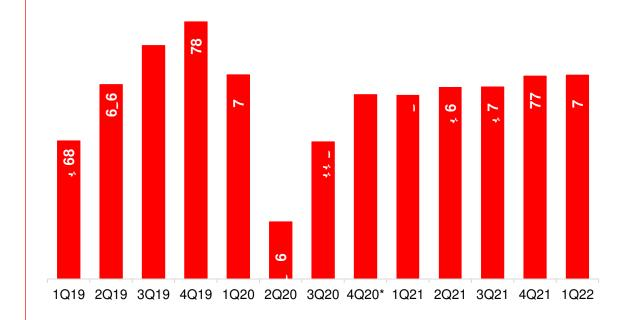


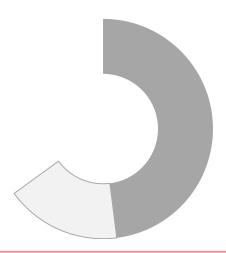


MARGIN PERFORMANCE

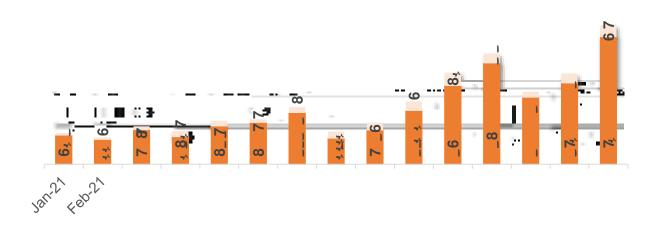
	Q_	Q
Gross Profit Margin	_8	_7
Construction	16%	15%
Airport Operations	48%	26%
Airport Merchandising	37%	-76%
Terminal Operations	32%	55%
EBITDA Margin		4
Construction	19%	11%
Airport Operations	18%	-59%
Airport Merchandising	0%	-87%
Terminal Operations	65%	138%
Net Income Margin	ţ	
Construction	4%	5%
Airport Operations	-146%	-303%
Airport Merchandising	-5%	-524%
Terminal Operations	-5%	24%

QUARTERLY PERFORMANCE (PhP M)

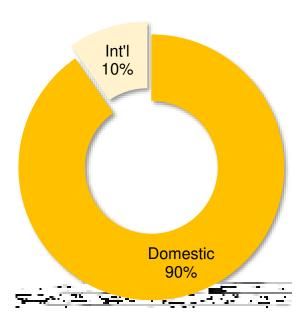








BREAKDOWN

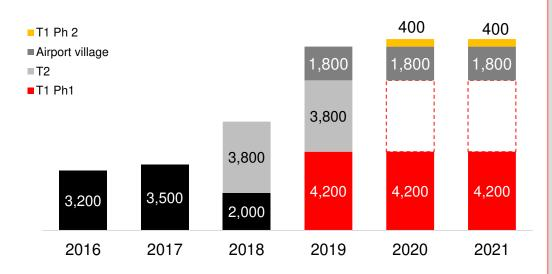


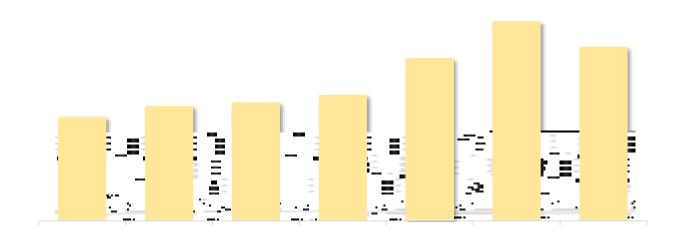


NON AERO HOLDING UP



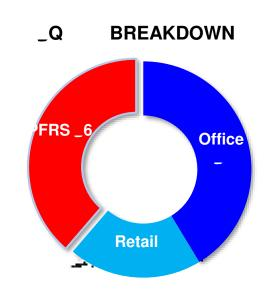
COMMERCIAL GLA (sqms)

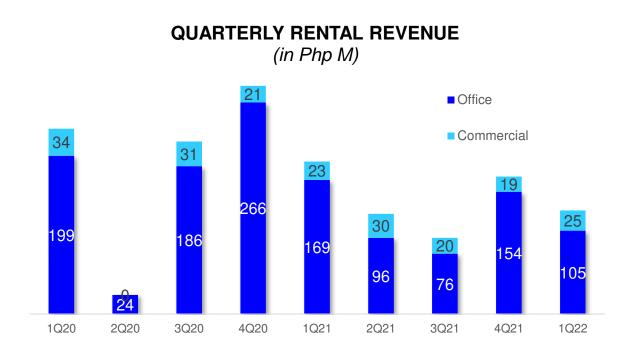




INDUSTRY WIDE LOW OCCUPANCY







BREACHING PRE PANDEMIC LEVEL









供 多 供 多 供 多 供 多

-